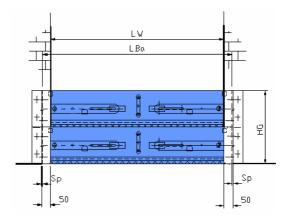
2.1 Floodwater Barrier TYPE BL/HTL-SB

Article Index: 321, 322, 323

ENVIRONMENTAL ENGINEERING

Barrier, slide-insert Special design for mounting within the opening

Dimensions:						
Article Index	321	322	323			
Element height [mm]	150	200	300			
Standard length [mm]	up to 2500	up to 2500	up to 2500			
Standard height [mm]	150 - 900	200 - 1200	300 – 1800			
Custom lengths	upon request					
Custom heights	upon request					
Width	50 mm					



2.1.1 Description

Suitable for crack-free surfaces with ground/floor unevenness of up to 15 mm, e.g. concrete, corrugated sheet metal, tiles, stones, etc.

The floodwater barrier consists of a hollow, aluminium body section with lower edge protection. A compressible, highly-adaptable special seal is applied to the bottom side.

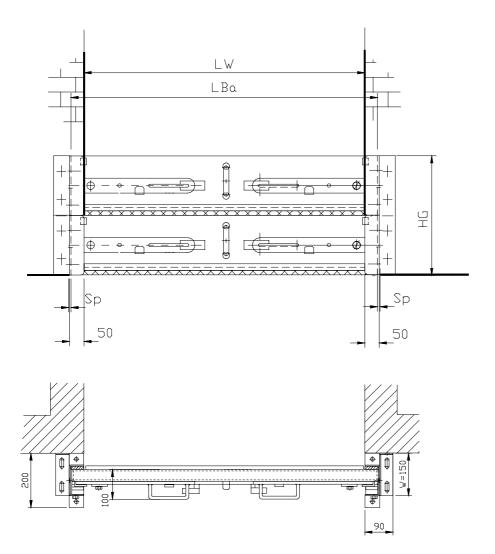
The floodwater barrier is rigidly installed universally mounted in two "U"-shaped mounting devices by way of preference within a door/gate opening, between walls, etc. and sealed against the building or structure. With a special version, mounting is also possible outside of the opening.

Two rotating tensioning levers are mounted on the barrier body. With these, the necessary force can be applied in the guide rails and against the surface in order to lock and seal the unit and provide for a reliable seal.

Wall mounts are included in the scope of delivery in order to provide for orderly storage. Steel components are galvanized. The aluminium barrier sections have a polished bare metal finish. Paint finish or powder coating upon request.

Features:

- Uncomplicated, ease in handling
- Design-tested (LGA, Trade Supervision Department, Bavaria, Germany) as BL/BTL
- Quality-controlled (Ing.-Büro Blobel, Friedberg, Germany)
- Field-tested



2.1.2 Drawing - in front of the opening

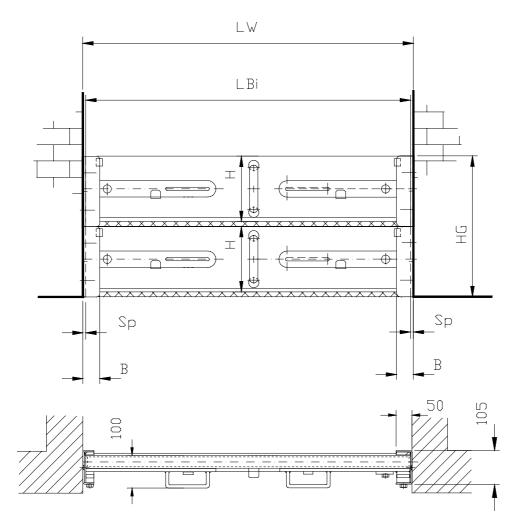
BL / HTL-SB (Floodwater barrier, rapid closure, stackable) Table of dimensions for specified dimension LBa

(LBa = length of barrier, in front of the opening)

H/50			
Height H [mm]	LWa [mm]	LBa = Lw + 2 x Z	
150	up to 2500	Sp 1 = 15 mm	
200		Z = 35 mm H = Element height	
300		HG = n x elements + n x 10 + 15	



2.1.3 Drawing – within the opening



BL / HTL-SB (Floodwater barrier, rapid closure, stackable) Table of dimensions for specified dimension LBi (LBi = length of barrier, within the opening)					
H/50					
Height H [mm]	LWi [mm]				
150		LBi = Lw - (2 x Sp 1) Sp 1 = 15 mm			
200	up to 2500	H = Element heightHG = n x elements + n x 10 + 15			
300			_		



Europe Blobel Umwelttechnik GmbH

Ziegeleistraße 5 86368 Gersthofen, Germany

Telephone: +49 (0)821 498190-0 Telefax: +49 (0)821 498190-30

email: info@blobel.de Web: www.blobel.de

North America / Canada

BLOBEL Environmental Engineering LLC

270 Presidential Drive Wilmington, Delaware 19807, USA

Telephone: +1 302-353-1555 Telefax: +1 302-288-3753 Mobile: +1-215-666-2267

email: info@blobel.us Web: www.blobel.com

Asia / Pacific / South America

Blobel Environmental Engineering

6/41 Belgrave Street Sydney NSW 2024, Australia

Telephone: +61 (0)2/93 69 35 04 Mobile: +61 (0) 4 19 <u>27 94 81</u>

email: mail@blobel.com Web: www.blobel.com